





SPECTRUM@METRO

Spectrum@metro presents well planned layout of Retail shops, Serviced apartments, Multiplex, Restaurants and cafes, Entertainment & Kids zone at prime location of Central Noida that has low maintenance.

- One of the biggest and longest High Street Commercial
 Project of North India
- Unique European street style elevation
- All shops are either road facing or atrium facing to get maximum client attraction
- 3 level food courts, restaurants and entertainment zone
- Flexible size of shops to suit customized client needs
- Low maintenance cost ensures better returns
- Ample parking space for efficient parking management
- Large catchment of population in surrounding areas
- Door Step Connectivity to Sec-50 Metro Station, Noida
- Four side open plot (multiple entry and exit point)

RETAIL SHOPS

When you get an opportunity to own a Retail Store which is lockable and is placed in a secured environment with round the clock surveillance by CCTV cameras, you not only get extravagant monetary benefits but also a complete peace of mind to initiate your own business



SERVICED APARTMENT

When it comes to serviced apartments of Spectrum@metro, you can't get a better deal as grandeur of hospitality is par excellence which is coupled with fully-furnished & fine-featured architecture

RESTAURANTS AND CAFES

Spectrum@metro offers a aesthetically pleasing restaurants and cafes where the population living in the surrounding areas can reap the benefits of enjoying delicious food. The investors can also find a place to own a food outlet and it will be an ideal destination to own a food outlet

ENTERTAINMENT

Uninterrupted entertainment can be enjoyed by huge proximity of population in the ambience of Spectrum@metro which gives an opportunity to engage themselves with entertainment industry & earn whopping returns

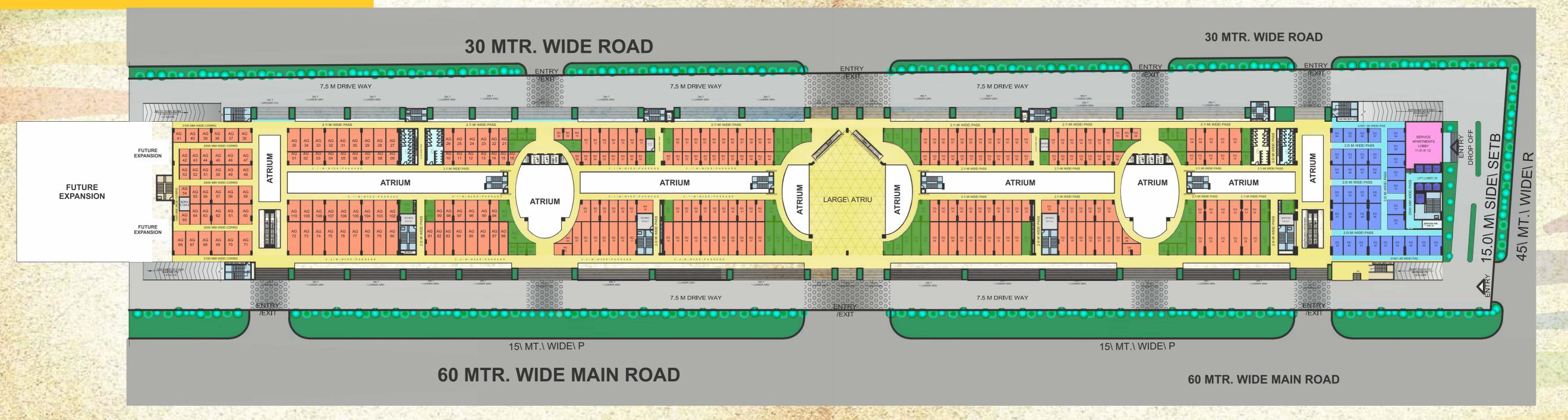
A huge footfall entitles you to earn massive monetary profits when you can initiate your own business to entertain kids at Spectrum@metro which is prominently located.

LOWER GROUND FLOOR PLAN



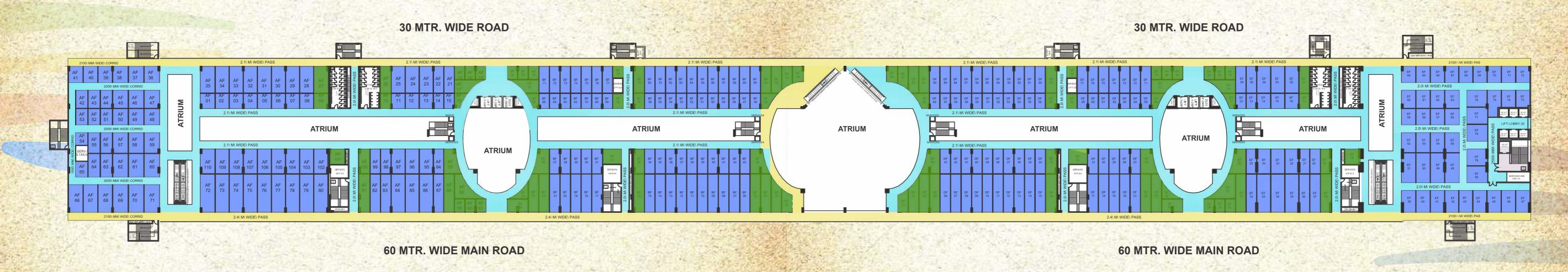
GROUND FLOOR PLAN


TOWNSHIP FACING



FIRST FLOOR PLAN

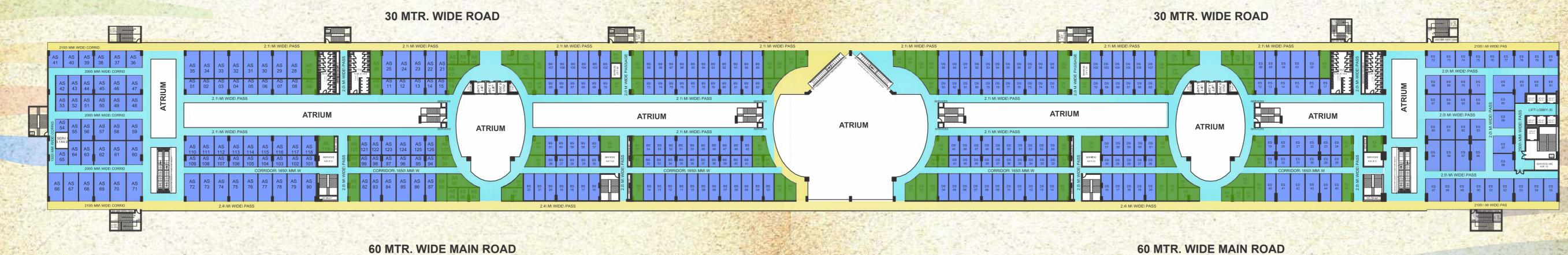







SECOND FLOOR PLAN





60 MTR. WIDE MAIN ROAD




THIRD FLOOR PLAN





60 MTR. WIDE MAIN ROAD

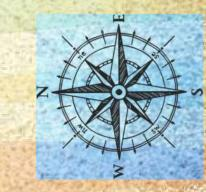
60 MTR. WIDE MAIN ROAD



FOURTH FLOOR PLAN

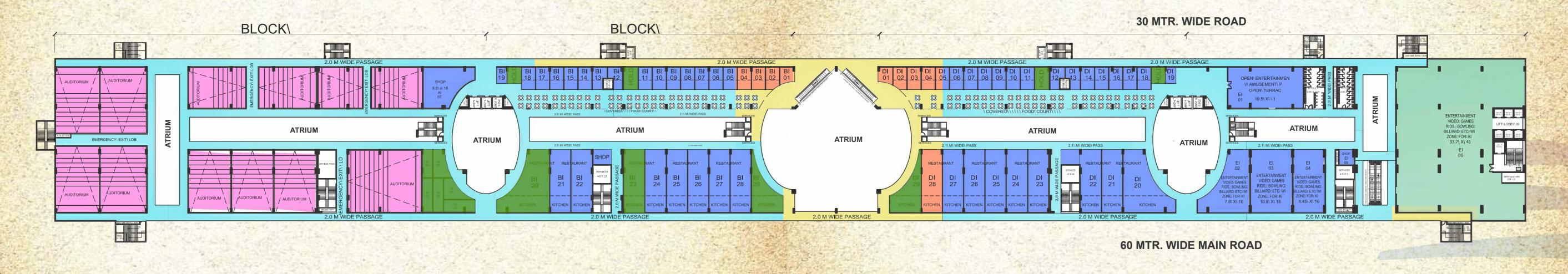
TOWNSHIP FACING






FIFTH FLOOR PLAN

TOWNSHIP FACING





Air Conditioning

Provision of DX System of Air Conditioning for Shops, Food Court, Restaurant, Anchor etc.

No Split AC / Window AC will be allowed in Retail Area.

Lifts And Escalators

Specification Of Lifts And Escalators

Lobby And Common Areas

Vitrified Tile / Stone Flooring Flooring

Exposed RCC with running Service Area with Part Area false ceilings. Ceiling

(Make: ICI Dulux / Asian / Berger or Equivalent Quality) Painting

Railing

SS Railing with Glass
Plastered Walls with Stone Finishing Walls Common Area And Corridor Lighting Electricity

As Per Fire NOC Fire Fighting

Staircase Stone Flooring / Anti Skid Ceiling Mounted LED Light Fixture Lighting

Common Toilets (male, female and disabled person toilet)

Anti Skid Tile / Stone Flooring Flooring

(Make: ICI Dulux / Asian / Berger or Equivalent Quality) and Exposed Services. Painting

Wall Cladding Tile / Granite Dado

WC & Urinal European WC / Floor / Wall Mounted

Chrome Plated CP Fitting

Shops

Flooring RCC Slab

Dry Wall/Brick wall Partition as per design Exposed RCC Ceiling (No Furnishing) Walls Ceiling

Doors

M.S Rolling Shutters on opening fixed inside of the shop front
One DB as per required Load will be Provided Separate Meter for PowerBackup Electricity

Main Electrical Connections from State Electrical Authority Directly by Buyer

As Per Fire Approval Fire Fighting

Basement Area

VDF Trimix Concrete Flooring Road And Parking Ceiling Mounted LED Light Fixture Lighting

Common Parking As Per Norms

Chequered Tiles / Trimix Concrete Flooring Ramp

Landscaping

Tiles / Trimix Concrete / Pavers / Kerb Stone / Chequered Tiles. Hard Landscape Soft Landscape Natural Grass / Artificial Grass Pad / Shrubs / Plants / Trees

Lighting As Per Design

ESS And DG (max. Capacity)

DG SET

As per Load Requirement (For Common Areas Only)
As Per Load Requirement Single/Multi-point Electrical Connection Directly from TRANSFORMER

State Electrical Authority

Capacity (in Basement)

As Per Requirement

Electricity Panel

(in Basement) As per requirement

Flooring

(Make: ICI Dulux / Asian / Berger or Equivalent Quality) and Exposed Services

LOCATION MAP



		Legend:	
		Sai Mandir	5 Mins
Ü		Kailash Hospital	5 Mins
ď	₩	Noida Expressway	5 Mins
ĕ		The Residence of the Parish St.	10 Mins
	<u> </u>	Electronic City, Sector 63	10 Mins
H		Sec-18, Atta Market	20 Mins
		Akshardham	20 Mins
7		Control of the same	45 Mins
		CONTRACTOR OF THE PARTY OF THE	45 Mins
	*	Jewar Airport	45 Mins
	劑	New Delhi Railway Station	
	*	Delhi Airport	FEEDON
08		The second secon	The second secon

